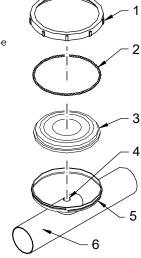
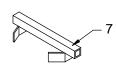
Install ceramic diffusers

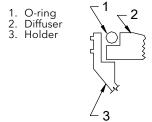
- Retainer ring
 O-ring
 Diffuser
 Orifice
 Holder

- 6. Air distributor pipe7. Spanner wrench





- 1. Set the diffuser in the holder with the dished side and peripheral stepped edge up.
- 2. Lubricate the diffuser O-ring with a small amount of the lubricant provided.
- 3. Place the diffuser O-ring in the slot or void between the diffuser holder vertical wall and the raised portion of the diffuser.



O-ring placement

- 4. Turn the retainer ring to a hand-tight position. Make sure the O-ring stays in place.
- 5. Turn the retainer ring an additional 30°, using the spanner wrench. Do not exceed 90°.